
Primer emplazamiento - Notas para la opción 1

MAKE MONEY, DO BUSINESS.- Session 02. I've got the right location.



At Los Barrios industrial park.	In the northern part of the city.
5 minutes from Algeciras' port.	20 minutes from Algeciras' port.
15 minutes from the nearest slaughterhouse Other comments: Extraordinarily well-connected, there is a bulk container terminal, there are 3 other slaughterhouses in the area.	25 minutes from the nearest slaughterhouse. Other comments: It's brand new, the owner said he would help with any construction they may need.
Size: Length: 100 metres Width: 20 metres Other comments: The height is not a problem and a mezzanine can be placed in the rear part of the warehouse.	Size: Length: 110 metres Width: 20 metres Other comments: The owner said he would help with any construction they may need.

Notas para ambos emplazamientos

Segundo emplazamiento - Notas para la opción 2

Think about it

Rental agreement: 3000 €.

Other comments: Taxes included.

Discuss at the unit forum the advantages and disadvantages of each site. What would you do if you were in Manuel and Carla's shoes? Which one would you select as your company's premises?



Materiales formativos de FP Online propiedad del Ministerio de Educación, Cultura y Deporte. Aviso Legal

First site – Notes for option 1	Second site – Notes for option 2	
At industrial park.	In of the city.	
minutes from Algeciras' port	minutes from Algeciras' port	
minutes from the nearest slaughterhouse Other comments:	minutes from the nearest slaughterhouse Other comments:	
Size: Length:	Size: Length:	
Rental agreement: C. Other comments: Taxes included	Rental agreement: (€. Other comments:	

1.- What to say. How to make arrangements on the phone.

Read the following dialogues carefully.



A: Good morning, Alan Parker speaking, may / could I speak to <u>Mr</u>. Smith, please? B: Wait a minute please ... sorry Sir, but I'm afraid Mr. Smith is in a meeting. Can I take a message? A: Yes please, could you tell him Mr. Parker phoned? Thank you very much. B: Sure! Have a nice day, bye.

C: Good afternoon, This is Sophie Jones, may I talk to Miss Middleton, please? D: Good afternoon madam, hold on the line, please, I'll put you through! C: Thank you very much.

- D: Madam? I'm sorry, but I'm afraid the line is busy at the moment, can I take a message?
- C: Yes please. Could you tell her I'll call back later? D: OK, thank you, bye.

w answer the following questions.		
at do we say when we want to		
1 introduce ourselves on the phone?		
2 apologize for something we are going to say?		
3 ask to take notes of who is calling?	?	
4 ask someone to wait?).(
5 connect one person with another?).	
 say the other person is not available? ().
7 leave a message?		
	?	
 introduce ourselves on the phone? "X speaking." " apologize for something we are going to say? "Som ask to take notes of who is calling? "Can I take a n ask someone to wait? "Hold on the line, please." connect one person with another? "I'll put you thro say the other person is not available? "The line is to 	y, but I'm afraid." nessage?" 'Wait a minute please." pugh."	

Imagine you get through to the person you want to speak to, do you know what to say to fix a meeting? The following sentences will help you:

Making arrangements

Making arrangements	Translation
Can we fix an appointment?	¿Podemos fijar una reunión / cita?
Shall we arrange a meeting?	¿Podemos concertar una cita/ reunión?

Making arrangements	Translation
Would it be possible to meet up soon?	¿Podríamos reunirnos pronto?
I'll check my diary (B.E) / planner (Am. E).	Consultaré mi agenda.
How / What about Monday?	¿Qué te parece el lunes?
Would Tuesday be suitable?	¿Te iría bien el martes?
Would Thursday suit you?	¿Te vendría bien el jueves?
Shall we say Friday?	¿Qué te parece el viernes?
That's fine! / That would be fine!	¡Me parece bien! ¡Perfecto!
That sounds good / great!	Suena bien / genial.
Sorry, I can't / won't be able to make Monday.	Lo siento, el lunes me es imposible.
Sorry, but I've got to (+ INF) travel on that day. Sorry, but I've got a (+ noun) meeting that day.	Lo siento pero tengo que viajar ese día. Lo siento pero tengo una reunión ese día

1.1.- How to end the conversation and change your plans.

Here you have some ways to close the conversation without sounding abrupt or rude:



Closing the conversation

Closing the conversation	Translation
See you on Friday then!	¡Nos vemos entonces el viernes!
Yes, I'll look forward to seeing you on Friday.	Si, estoy deseando verte el viernes.
Sorry, I've got to go now/ to a meeting.	Lo siento, me tengo que ir/ tengo una reunión
Nice talking to you!/ Good to talk to you!	Ha sido un placer hablar contigo.
Talk to you soon!	¡Hablamos pronto!
We'll keep in touch.	Estaremos en contacto.
Thanks for calling.	Gracias por llamar.

Despite having a meeting, there are sometimes last minute inconveniences which may change all your plans. Here you have some useful phrases to change your arrangements:

Changing arrangements

Changing arrangements	Translation
Sorry, but I can't make it on Tuesday!	¡Lo siento pero no puedo el martes!
Sorry, but something has come up and Tuesday is not possible!	Lo siento me ha surgido algo y no puedo el martes.
I've got to go over to New York to see a client.	Tengo que viajar a Nueva York a ver a un cliente.
How about Monday morning?	¿Qué te parece el lunes por la mañana?
We said Monday morning, can you make the afternoon instead?	Dijimos el lunes por la mañana, puedes por la tarde?
Is it possible for you to meet in the afternoon?	¿Podrías quedar por la tarde?
I need to change our arrangement for the <u>16th</u> , can we put it off till the <u>22nd</u> ?	Necesito cambiar nuestra cita del día 16, ¿podríamos posponerla al 22?
I'd completely forgotten that I have another meeting that day.	Se había olvidado completamente que tengo otra cita ese día.
$l^{\prime}m$ afraid $l^{\prime}m$ completely snowed under (very busy) at the moment, can we leave it open for the time being?	Me temo que estoy hasta arriba en este momento, ¿podríamos dejarlo abierto?
I'll get back to you when I'm not so busy.	Te llamo en cuanto tenga un hueco.

1.2.- Now you put it into practice (I).



Autoevaluación

Match the arrangements to the Offers.

Ejerc	icio de	relacionar
Arrangements	Match	Offers
1. I'm visiting your office next Monday.	0	A. Do you want me to go and meet her?
2. Sarah is arriving at the airport at 3.00 p.m.	0	B. Would you like me to arrange a restaurant for the meeting?
3. Mr. Parker is visiting us to discuss the sale tomorrow.	0	C. Would you like me to contact the newspapers?
4. We're having a launch party next Friday.	0	D. Would you like to go to the National Gallery?
5. I have no plans for Saturday afternoon,	0	E. Do you want me to call you a taxi?
6. I'm leaving in 10 minutes.	0	F. Would you like me to show you round?
Enviar		

A step ahead	
Watch and read the following video. Pay attention to rhythm a	nd entonation.
Making arranger	TIENTS. Text summary
Autoevaluación	
Unscramble these sentences and put them in the right order.	
1. 11 a.m. we shall say So Tuesday?	
? 2. busy I'm really week this.	
3. make can you following the Wednesday it?	
4. perfect, Thursday OK see at you 2 p.m. there!	?
5. Friday how next afternoon about?	there!
6. 9 a.m So fix Monday at for it we'll.	
7. week Sorry, we postpone can it to next?	_).



Think about it

Answer to these invitations.

- 1. Would you like to come over for lunch this weekend? (no).
- 2. How about a barbeque on Sunday, you could bring your wife? (yes).
- 3. Let's do lunch this week. (yes).
- Do you have time for a drink tonight? (no).
- 5. I'm going to the cinema tomorrow night, want to join me? (no).
- 6. I'm having some friends over for my birthday next Saturday; I'd love it if you could come. (yes).
- 1. Sorry, I'd love to but I can't / Sorry, but I've got to travel on business.
- 2. Yes, that would be great! / Yes, that sounds great to me!
- 3. Yes, that would be a good idea! / Yes, that would be perfect!
- 4. No, I'm sorry! I've got to finish a project.
- 5. No, thank you I've got to get up very early in the morning, maybe another day.
- 6. Yes, thank you very much for the invitation, what time should I be there?

Now it's your turn

Enter the forum.

Now that you have the answers written down, read them aloud and record your voice. Then, send them to your tutor. Try to sound natural!

1.3.- How to write down an English Proposal.

Proposals.

As we know, proposals can be carried out either orally or written down. Let's have a look at both of them

When you come up with a new idea, sometimes you need to pitch that idea to other people, mainly to your boss or colleagues, and therefore the most effective way to convey your project plans is by creating a proposal. You can write a proposal to share your idea concisely and put your plan in motion. Here are some tips for you to follow:

Write down a brief outline of your ideas.

- Turn on your computer and open your word processing programme. Create a title page by typing the name of your project or idea. Include your name, contact information and the date. Start your proposal on the next page using titles and paragraph form.
- 🖌 Explain the purpose of your project or idea. List details and explain the relevance of the idea to your working place.
- 🖌 Identify the target audience for the project, remember it's not the same to address a proposal to a friend as to do it to your boss. List materials you will use or need to carry on your proposal.
- 🖌 Write down your budget needs and how you plan to meet those needs. Detail any fees that will be associated, for example, buying new material.
- ✓ Create a time line for the execution of your project or idea. Use a calendar if needed to highlight important dates or deadlines to execute your project or idea successfully.
- List any references or previous work done on the area to provide credibility to your proposal and requests.
- 🖌 Review your proposal carefully. Check punctuation, grammar and sentence structure. Read what you wrote out loud. Make any revisions or edits, save it and print it out.

Read the pre	vious text again and answer the following questions:
he first thin	g to do when you have to write down a proposal is
to think	about who is it addressed to.
to turn of	on your computer and start working on it.
to list w	hat you want to say.
Sorry! Read	I the text again!
Oops! Sorr	y!
Awesome!	
Awesome! Solució	n
Solució 1. Inco 2. Inco	n recto (Retroalimentación) recto (Retroalimentación) ón correcta (Retroalimentación)
Solució 1. Inco 2. Inco	rrecto (Retroalimentación) rrecto (Retroalimentación)
Solució 1. Inco 2. Inco 3. Opci	rrecto (Retroalimentación) rrecto (Retroalimentación)
Solució 1. Inco 2. Inco 3. Opci	rrecto (Retroalimentación) recto (Retroalimentación) ón correcta (Retroalimentación)
Solució 1. Inco 2. Inco 3. Opci our propose at least as mucl	rrecto (Retroalimentación) recto (Retroalimentación) ón correcta (Retroalimentación) al should have two pages, the first one including your contact details. 1 pages as you want developing your idea from the very first page.
Solució 1. Inco 2. Inco 3. Opci our propose at least as mucl	recto (Retroalimentación) recto (Retroalimentación) ón correcta (Retroalimentación) al should have two pages, the first one including your contact details. two pages, the first one including your contact details. page with your contact information, name and date.
Solució 1. Inco 2. Inco 3. Opci our propose our propose at least as mucl	rrecto (Retroalimentación) recto (Retroalimentación) ón correcta (Retroalimentación) al should have two pages, the first one including your contact details. 1 pages as you want developing your idea from the very first page.
Solució 1. Inco 2. Inco 3. Opci four propos: at least as mucl just one	recto (Retroalimentación) recto (Retroalimentación) ón correcta (Retroalimentación) al should have two pages, the first one including your contact details. two pages, the first one including your contact details. page with your contact information, name and date.
Solució 1. Inco 2. Inco 3. Opci at least as much just one Well donel	recto (Retroalimentación) recto (Retroalimentación) ón correcta (Retroalimentación) al should have two pages, the first one including your contact details. pages as you want developing your idea from the very first page. page with your contact information, name and date.

	writing a proposal	
	you should detail all the money involved in the project.	
2	you shouldn't worry about money, only about the proposal.	
D 1	you should address it directly to your boss.	
Aw	esome!	
Sor	ry! Read the text again!	
Oop	ps, sorry!	
So	lución	
	1. Opción correcta (Retroalimentación)	
	2. Incorrecto (Retroalimentación)	

1.4.- How to make an oral proposal.

Whereas written proposals tend to be more formal, Oral proposals are usually more informal and therefore, they are quite common in our daily lives. Let's have a look at the most common words or expressions, always bearing in mind that oral proposals are mainly used to make suggestions and give advice to people.



Giving advice

Word or expression	Usage	Example
Should	Should/ shouldn't + infinitive (without to)	Should try to recycle more often. You shouldn't waste so much paper!
Why don't you ?	+ verb.	Why don't you walk to the office?
Ought to	Subject + ought to+ infinitive.	You ought to save more energy.
If I were you, I would/ wouldn't	Would/ wouldn't + infinitive.	If I were you, I would go walking to places. If I were you, I wouldn't do that.
Suggest / recommend	+ To infinitive OR +that+ subject + infinitive without to.	I suggest you to save more petrol. I recommend that you save more petrol.
Advice (uncountable noun!)	Some / a piece of advice.	Let me give you some advice.
What about ?/ How about?	+ verb+ING.	What/How about recycling more paper?
let's	+ infinitive without to.	Let's tell everybody!

SPEAKING TIP:

Be careful! Many people don't like getting advice if they haven't asked for it! To avoid giving the wrong impression, you can try some of these expressions:

Giving advice 2

Word or expression	Usage	Example
You could always	+ infinitive.	You could always save more energy.
Have you considered?	+ verb+ ING.	Have you considered walking to work?
Perhaps we could	+ infinitive.	Perhaps we could to recycle more paper.
Do you think it's a good idea to?	+ infinitive.	Do you think it's a good idea to recycle?

MAKE MONEY, DO BUSINESS .- Session 02. I've got the right ...

Auto	oevaluación
Fill in the gaps wi	ith the correct answer:
I don't think	so hard.
you should v	uork
 you should v you shouldn' 	
 you should to you should to 	
Great job!	
Sorry, try again!	
Sorry, review the	
Solución	orrecta (Retroalimentación)
2. Incorrecto	o (Retroalimentación) o (Retroalimentación)
C	
You more a	ttention in class.
ought pay.	
 bugin pay. had out to page 	
 nad out to pa ought to pay 	
Given to pay	•
Sorry!	
Oops, sorry!	
Well done!	
Solución	
Solucion	
1 Incorrects	o (Retroalimentación)
2. Incorrecto	p (Retroalimentación)
3. Opción c	orrecta (Retroalimentación)
(
	_ less and study more.
you'd work.	
I'd work.	
I'd work.I worked.	

You rock! Sory! Incorrecto (Retroalimentación) 2. Opción correcta (Retroalimentación) 3. Incorrecto (Retroalimentación) If were, Pd move to another city. in your stokes. in your jacket. Well done! Sory! Oops! Solución 1. Opción correcta (Retroalimentación) 2. Incorrecto (Retroalimentación) 3. Incorrecto (Retroalimentación) Solución 1. Opción correcta (Retroalimentación) 2. Incorrecto (Retroalimentación) 3. Incorrecto (Retroalimentación) 4. Incorrecto (Retroalimentación) Sorry! Well done! Sorry! Well done! Try again! Solución 1. Incorrecto (Retroalimentación)	
Solución I. Incorrecto (Retroalimentación) Decin correcta (Retroalimentación) I. were i'd move to another city. in your shoes. in your shoes. in your shoes. in your jacket. Weil done! Sorry! Oops! Solución Ouearly tomorrow. A to better get up. A to	
1. Incorrecto (Retroalimentación) 2. Opción correcta (Retroalimentación) 3. Incorrecto (Retroalimentación) I were, l'd move to another city. in your shoes. in your clothes. in your jacket. Well done! Sorry! Oops! Solución 1. Opción correcta (Retroalimentación) 3. Incorrecto (Retroalimentación) 5. Incorrecto (Retroalimentación) Mearly tomorrow. I had to better get up. Sorry! Solución Solución	
1. Incorrecto (Retroalimentación) 2. Opción correcta (Retroalimentación) 3. Incorrecto (Retroalimentación) 4. Well done! 5. Solución 1. Opción correcta (Retroalimentación) 3. Incorrecto (Retroalimentación) 3. Incorrecto (Retroalimentación) 4. Incorrecto (Retroalimentación) 5.	
2. Opción correcta (Retroalimentación) 3. Incorrecto (Retroalimentación) Uvere, I'd move to another city. in your shoes. in your clothes. in your clothes. in your clothes. in your clothes. Corry! Coops! Solución 1. Opción correcta (Retroalimentación) 2. Incorrecto (Retroalimentación) 3. Incorrecto (Retr	
2. Opción correcta (Retroalimentación) 3. Incorrecto (Retroalimentación) Uvere, I'd move to another city. in your shoes. in your clothes. in your clothes. in your clothes. in your clothes. Corry! Coops! Solución 1. Opción correcta (Retroalimentación) 2. Incorrecto (Retroalimentación) 3. Incorrecto (Retr	
Iwere, I'd move to another city. in your shoes. in your clothes. in your clothes. in your clothes. in your clothes. Sorry! Cops! Solución 1. Opción correcta (Retroalimentación) 2. Incorrecto (Retroalimentación) 3. Incorrecto (Retroalimentación) 3. Incorrecto (Retroalimentación) 4early tomorrow. had to better get up. had to better get up. had to not better get up. Sorry! Well done! Try again! Solución	
in your shoes. in your clothes. in your jacket. Well done! Sorry! Oops! Solución 1. Opción correcta (Retroalimentación) 2. Incorrecto (Retroalimentación) 3. Incorrecto (Retroalimentación) 3. Incorrecto (Retroalimentación) 4. Incorrecto (Retroalimentación) 5. Incorrecto (Retr	
in your shoes. in your clothes. in your jacket. Well done! Sorry! Oops! Solución 1. Opción correcta (Retroalimentación) 2. Incorrecto (Retroalimentación) 3. Incorrecto (Retroalimentación) 3. Incorrecto (Retroalimentación) Muearly tomorrow. had to better get up. had better get up. had better get up. had better get up. Sorry! Well done! Try again! Solución	
in your lothes. in your jacket. Well done! Sorry! Oops! Solución 1. Opción correcta (Retroalimentación) 2. Incorrecto (Retroalimentación) 3. Incorrecto (Retroalimentación) 4early tomorrow. had to better get up. had better get up. had better get up. had to not better get up. Sorry! Well done! Try again! Solución	
in your jacket. Well done! Sorry! Oops! Solución 1. Opción correcta (Retroalimentación) 2. Incorrecto (Retroalimentación) 3. Incorrecto (Retroalimentación) uearly tomorrow. had to better get up. had better get up. had to not better get up. Sorry! Well done! Try again! Solución	
Well done! Sorry! Cops! Solución 1. Opción correcta (Retroalimentación) 2. Incorrecto (Retroalimentación) 3. Incorrecto (Retroalimentación) uearly tomorrow. had to better get up. had better get up. had better get up. Sorry! Well done! Try again! Solución	
Sorry! Oops! Solución 1. Opción correcta (Retroalimentación) 2. Incorrecto (Retroalimentación) 3. Incorrecto (Retroalimentación) uearly tomorrow. had to better get up. had better get up. had better get up. had to not better get up. Sorry! Well done! Try again! Solución	
Oops! Solución 1. Opción correcta (Retroalimentación) 2. Incorrecto (Retroalimentación) 3. Incorrecto (Retroalimentación) uearly tomorrow. had to better get up. had to better get up. had to not better get up. Sorry! Well done! Try again! Solución	
Oops! Solución 1. Opción correcta (Retroalimentación) 2. Incorrecto (Retroalimentación) 3. Incorrecto (Retroalimentación) uearly tomorrow. had to better get up. had to better get up. had to not better get up. Sorry! Well done! Try again! Solución	
Solución 1. Opción correcta (Retroalimentación) 2. Incorrecto (Retroalimentación) 3. Incorrecto (Retroalimentación) uearly tomorrow. had to better get up. had better get up. had better get up. Sorry! Well done! Try again! Solución	
1. Opción correcta (Retroalimentación) 2. Incorrecto (Retroalimentación) 3. Incorrecto (Retroalimentación) uearly tomorrow. had to better get up. had to not better get up. had to not better get up. Sorry! Well done! Try again! Solución	
1. Opción correcta (Retroalimentación) 2. Incorrecto (Retroalimentación) 3. Incorrecto (Retroalimentación) uearly tomorrow. had to better get up. had to not better get up. had to not better get up. Sorry! Well done! Try again! Solución	
1. Opción correcta (Retroalimentación) 2. Incorrecto (Retroalimentación) 3. Incorrecto (Retroalimentación) uearly tomorrow. had to better get up. had to not better get up. had to not better get up. Sorry! Well done! Try again! Solución	
2. Incorrecto (Retroalimentación) 3. Incorrecto (Retroalimentación) uearly tomorrow. had to better get up. had better get up. had to not better get up. Sorry! Well done! Try again! Solución	
3. Incorrecto (Retroalimentación) uearly tomorrow. had to better get up. had better get up. had to not better get up. Sorry! Well done! Try again! Solución	
uearly tomorrow. had to better get up. had better get up. had to not better get up. Sorry! Well done! Try again! Solución	
had to better get up. had better get up. had to not better get up. Sorry! Well done! Try again! Solución	
had to not better get up. Sorry! Well done! Try again! Solución	
Sorry! Well done! Try again! Solución	
Well done! Try again! Solución	
Try again! Solución	
Try again! Solución	
Try again! Solución	
Solución	
1. Incorrecto (Retroalimentación)	
1. Incorrecto (Retroalimentación)	
2. Opción correcta (Retroalimentación) 3. Incorrecto (Retroalimentación)	
e so much money.	
shouldn't spend.	
should not to spend.	
shouldn't spends.	
Well done!	
No, sorry!	

MAKE MONEY, DO BUSINESS .- Session 02. I've got the right ...

	2 How to say it. Conditional sentences – Third type.
Solución	
1. Opción correcta (Retroalimentación) 2. Incorrecto (Retroalimentación) 3. Incorrecto (Retroalimentación)	Citas Para Pensar
	"If we had had more time for discussion we should probably have made a great many more mistakes ." Leon Trotsky.
 , don't work so hard. Whenever you do. 	
Whenever you do.	
O Wherever you do.	Take a look at these two sentences.
Sorryl	1. I didn't know her phone number, so I didn't phone her. 2. We didn't see the red traffic light, so we didn't stop.
Well done!	These sentences refer to a past situation. You can make a conditional sentence out of each sentence.
Try again!	 If I had known her phone number, I would have phoned her. If we had seen the red traffic light, I would have stopped.
	Do you think you can change those past situations? I am afraid you can't, because you cannot change the past. This is what we call the third conditional. They are also called impossible conditionals. We use them to talk about unreal past situations.
Solución	Form.
1. Incorrecto (Retroalimentación)	There are several possible structures:
2. Opción correcta (Retroalimentación) 3. Incorrecto (Retroalimentación)	1 If + past perfect+Would + perfect infinitive. 1.1 If she had known, she would have studied the irregular verbs.
	Or changing the order:
If he, he'd take a week off from work.	1.1 We would have visited you if we had heard you were ill.
O are you.	2 If + past perfect+Could / might + perfect infinitive.
were you.	2.1. If we had had enough money, we could/might have stayed in a hotel.
o is you.	Or:
Sorry!	2.1 We could have gone to the beach if the weather had been nice.
Well done!	Note the interrogative form.
	1. Where would you have gone if you had had the time? (Where + aux + subj + verb?)
Review the theory!	 Where would you have gone in you have had the timer (where + aux + subj + verb?) Would she have visited the Eiffel Tower if she had been in Paris? (Aux + subj + verb?)
Solución	
1. Incorrecto (Retroalimentación)	Ejercicio Resuelto
2. Opción correcta (Retroalimentación) 3. Incorrecto (Retroalimentación)	Click to read the Spanish translation.
	Échale a un vistazo a estas dos frases.
	Se refieren a una situación de pasado.
Think about it	Se puedes hacer una frase condicional a partir de cada una de ellas.
Write down in the forum:	¿Crees que puedes cambiar estas situaciones de pasado? Me temo que no, porque no podemos cambiar el pasado.
Imagine a friend of yours is <u>facing</u> some economical problems. Give him or her some advice or suggestions to improve his/her situation. Then, enter the forum the share your ideas with your classmates. Remember to use the expressions you learned above.	Esto es lo que llamamos Tercera condicional. También se llaman condicionales imposibles. Las usamos para hablar de situaciones irreales pasadas.
)	Forma
	Hay dos estructuras posibles:
	If + pret. pluscuamperfecto+Would + infinitivo perfecto.



You can learn more about the third conditional here.

Conditional type 3.

2.1.- The three conditional types. Comparison.

Let's review the three conditional sentences together. Look at these sentences.

- ✓ If I save money, I will buy a new car next year.
- ✓ If I saved money, I would buy a new car next year.
- If I had saved money last year, I would have bought a new car then.



Think about it

So, what is the difference between the 3 types of conditional sentences?

Which ones refer to present or future situations?

Which one refers to past situations?

That's right. First and second conditionals refer to present and future situations.

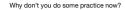
Third conditionals refer to past situations.


This is a chart with the main structures of conditionals:

Types of Conditional Sentences

Type of Conditiona	al Sentence	If clause	Main clause
1st Conditional	Form	If + present form.	Will + infinitive.
1st Conditional	Example	If I drink too much coffee.	I will not sleep tonight.
	Form	If + past form.	Would + infinitive.
2nd Conditional	Example	If I drank too much coffee.	I wouldn't sleep tonight.
Oud One distant	Form	If + past perfect.	Would + Perfect infinitive.
3rd Conditional	Example	If she had been in Madrid.	She would have visited the Prado Museum.

2.2.- Now you put it into practice (III).





1	If you fool	hungar	ant como	frauitl

- 2. If it doesn't rain tomorrow, we will go to Selwo.
- I would help you tomorrow if you helped me now.
- 4. If Leo Messi played in Real Madrid, they would win the national football championship.
- 5. They would have called the police if they had seen the accident.
- 6. If you hadn't lent me the money, I wouldn't have bought my new motorbike.

MAKE MONEY, DO BUSINESS.- Session 02. I've got the right ... http://127.0.0.1:5

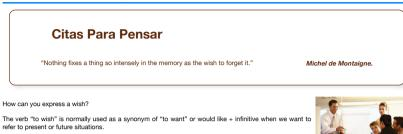
2.2.1- Now you put it into practice (IV).

We are going to do some more exercises on conditionals.

nlv	e the verbs in their correct form to make first, second or third conditionals. For negatives, use o "will, would or imperative" in the main clause.	contractions. Use
* * * * *	Unless you do more sports, you weight. She would go out with him if she richer. I more if I had had more time. Fewer people on the roads if we were more careful. If I my husband with another woman, I would be angry. If you to me, you wouldn't have done it wrong.	
Envi		0
	 Unless you do more sports, you won't lose weight. She would go out with him if she were richer. I would have eaten more if I had had more time. Fewer people would die on the roads if we were more careful. If I saw my husband with another woman, I would be angry. If you had listened to me, you wouldn't have done it wrong. 	
	Autoevaluación	
0.4/1		
	rite these sentences using the third conditional.	
	rite these sentences using the third conditional.	
	rite these sentences using the third conditional. Peter was hungry because he didn't have lunch yesterday.	
×		
×	Peter was hungry because he didn't have lunch yesterday.	
4	Peter was hungry because he didn't have lunch yesterday.	
* *	Peter was hungry because he didn't have lunch yesterday.	
* *	Peter was hungry because he didn't have lunch yesterday. I didn't visit you at the hospital because I hadn't heard of your accident. He missed the train because he arrived late.	
* * * *	Peter was hungry because he didn't have lunch yesterday. I didn't visit you at the hospital because I hadn't heard of your accident. He missed the train because he arrived late.	
* * *	Peter was hungry because he didn't have lunch yesterday. I didn't visit you at the hospital because I hadn't heard of your accident. He missed the train because he arrived late. I didn't send you a postcard because I didn't have your address.	
* * *	Peter was hungry because he didn't have lunch yesterday. I didn't visit you at the hospital because I hadn't heard of your accident. He missed the train because he arrived late. I didn't send you a postcard because I didn't have your address. He broke his leg climbing a rock.	
* * *	Peter was hungry because he didn't have lunch yesterday. I didn't visit you at the hospital because I hadn't heard of your accident. He missed the train because he arrived late. I didn't send you a postcard because I didn't have your address. He broke his leg climbing a rock.	
* * *	Peter was hungry because he didn't have lunch yesterday. I didn't visit you at the hospital because I hadn't heard of your accident. He missed the train because he arrived late. I didn't send you a postcard because I didn't have your address. He broke his leg climbing a rock.	
* * * * * * *	Peter was hungry because he didn't have lunch yesterday. I didn't visit you at the hospital because I hadn't heard of your accident. He missed the train because he arrived late. I didn't send you a postcard because I didn't have your address. He broke his leg climbing a rock. They didn't steal my car because I had locked it.	

Let's revise what we've learned so far. Check out the following websites:
The Third conditional: some extra exercises.
Third conditional exercise 1.
Third conditional exercise 2.

2.3.- Wishes and regrets.



I would like to establish a firm business relationship with your company.
 I wish to establish a firm business relationship with your company.

But the verb "to wish" is also used in other structures to express wishes and regrets. Let's see those structures or expressions.

I wish + past simple.

- We regret about a present situation because we want something to be different in the present or in the future. It is normally translated into"Ojalá".
 - I don't have his telephone number. I wish I had it.
- We can also use "If only + past simple" to express the same.

If only they passed their exams.

- Other examples are:
 - She earns very little money. If only she earned more money.
 - I miss you so much. I wish you were here.
 - I cannot type. If only I could type.
 - Note that we use "were" instead of "was" for all subjects.

I wish she were here today.

- I wish + past perfect.
 - We regret something happened or didn't happen in the past.
 - I didn't go to the concert last weekend. I wish I had gone.
 - She lied to her parents about an exam. She wishes she hadn't lied to her parents.
 - You feel ill because you ate so much cake. If only you hadn't eaten so much cake.

I wish + would + infinitive.

We want to express dissatisfaction or complaint about a present situation. We want somebody (not) to do something. We complain about someone else, so there are always two different subjects (I wish you/they/she/he would).

- I wish my neighbour wouldn't make so much noise.
- I wish the bus driver would drive more slowly.
- Twish the bus anver would drive more slow

Ejercicio Resuelto

Click to read the Spanish translation.

¿Cómo puedes expresar un deseo?

El verbo "to wish" normalmente se usa como sinónimo de "to want" or "would like" + infinitivo cuando queremos referirnos al situaciones de presente o de futuro.

Pero el verbo "to wish" también se usa en otras estructuras para expresar deseo o arrepentimiento. Vamos a ver estas estructuras o expresiones.

I wish + pasado simple.

- Expresa que tenemos un deseo sobre una situación de presente o de futuro. Queremos que algo cambie ahora o en el futuro. Se traduce muchas veces por "ojalá".
- También usamos "If only + pasado simple" para expresar lo mismo.
- Fíjate que usamos "were" en vez de "was" para todos los sujetos.
- I wish + Pretérito Pluscuamperfecto.
 - Expresa que tenemos un deseo sobre una situación de pasado. Queremos que algo hubiera sido diferente a como ocurrió en el pasado.
- I wish + would + infinitivo.
 - Queremos expresar insatisfacción o queja sobre una situación de presente. Queremos que alguien (no) haga algo. Nos estamos quejando de otra persona, así que siempre hay dos sujetos diferentes, uno en la frase principal y otro en la subordinada.

2.3.1.- Now you put it into practice (V).

Now it is time to do some practice on the topic studied above.

	Autoevaluación
e t	the expression "I wish" to express wishes and regrets about the present or the past. Use contractions.
Ľ	I don't have many friends in my town.
	friends in my town.
Ľ	It is too hot in Seville in summer.
	so hot in Seville in summer.
Ľ	I have to work in the afternoon.
	work in the afternoon.
Ľ	Your boyfriend didn't ring you last night.
	me last night.
1	
Χ.	You broke an arm when you went skiing.
•	You broke an arm when you went skiing.
ł	
× ×	an arm when you went skiing.
×	an arm when you went skiing. Peter didn't tidy your room and some guests are coming today.
× V	an arm when you went skiing. Peter didn't tidy your room and some guests are coming today.
× • • •	an arm when you went skiing. Peter didn't tidy your room and some guests are coming today.
nvia	an arm when you went skiing. Peter didn't tidy your room and some guests are coming today.
ıvia	an arm when you went skiing. Peter didn't tidy your room and some guests are coming today. your room. V I don't have many friends in my town. I wish I had more friends friends in my town.
ivia	an arm when you went skling. Peter didn't tidy your room and some guests are coming today. your room. I don't have many friends in my town. I wish I had more friends in my town. I tis to oh tin Seville in summer.
via	an arm when you went skiing. Peter didn't tidy your room and some guests are coming today. your room. your room. I don't have many friends in my town. I wish I had more friends friends in my town. I wish I weren't so hot in Seville in summer. I wish it weren't so hot in Seville in summer.
ivia	an arm when you went skiing. Peter didn't tidy your room and some guests are coming today. your room. your room. livish I had more friends in my town. livish I had more friends friends in my town. livish I had more friends friends in my town. livish it weren't so hot in Seville in summer. livish it weren't so hot in Seville in summer. livish it weren't so hot in Seville in summer.
11/1	an arm when you went skiing. Peter didn't tidy your room and some guests are coming today. your room. I don't have many friends in my town. I wish I had more friends friends in my town. I wish i there friends friends in my town. I wish i tweren't so hot in Seville in summer. I wish i tweren't so hot in Seville in summer. I wish i din't have to work work in the afternoon. I wish I din't have to work work in the afternoon. I wish I din't have to work work in the afternoon. I wish I din't have to work work in the afternoon.
ivia	an arm when you went skling. Peter didn't tidy your room and some guests are coming today. your room. V I don't have many friends in my town. Iwish I had more friends friends in my town. I wish I wern't so hot in Seville in summer. I wish I wern't so hot in Seville in summer. I wish I daren't source in summer. I wish I daren't source in summer. Vour boytrend didn't fing you last night.
nvia	an arm when you went skling. Peter didn't tidy your room and some guests are coming today. your room. your room. I don't have many friends in my town. I wish I had more friends friends in my town. I kish it weren't so hot in Seville in summer. I wish it weren't so hot in Seville in summer. I have to work work in the afternoon. I wish I didn't have to work work in the afternoon. I wish I didn't have to work work in the afternoon. I wish I didn't have to my kondit in the afternoon. I wish by offriend had rung me me last night.
IVia	an arm when you went sking. Peter didn't tidy your room and some guests are coming today. your room. I don't have many friends in my town. I wish I had more friends friends in my town. I wish I had more friends friends in my town. I wish it weren't so hot in Seville in summer. I wish it weren't so hot in Seville in summer. I wish it didn't have to work work in the afternoon. I wish I didn't have to work work in the afternoon. I wish I didn't have to work work in the afternoon. I wish I didn't may ou went sking. You broke an arm when you went sking.
nvia	an arm when you went skling. Peter didn't tidy your room and some guests are coming today. your room. your room. I don't have many friends in my town. I wish I had more friends friends in my town. I kish it weren't so hot in Seville in summer. I wish it weren't so hot in Seville in summer. I have to work work in the afternoon. I wish I didn't have to work work in the afternoon. I wish I didn't have to work work in the afternoon. I wish I didn't have to my kondit in the afternoon. I wish by offriend had rung me me last night.

Kevin calls me too much.		
I wish (me so much.	
My husband is not patient with m	e.	
I wish	patient with me.	
Sometimes my boss is not nice to		
Luciala (nice to me.	
I wish (The manager is too demanding.	nice to me.	
The manager is too demanding.		
I wish (so demanding.	
My child doesn't let me work. I w	ish (me work.
viar		

Autoevaluación Use the expression "I wish" to express wishes and regrets about the present or the past. I hate traffic jams. I don't have a bike. Your manager can't come to the meeting and you are in charge. You didn't invite Sandra to the party and she is upset. You didn't invite Sandra to the party and she is upset. I had too many beers last night. I was so cold that nobody went out. Your brother is ill. I wish I had a bike. I wish I had a bike. I wish I had a bike. I wish I had a bike. I wish I had a bike. I wish I had a bike. I wish I had not be party. I wish I had not	
 I hate traffic jams. I don't have a bike. Your manager can't come to the meeting and you are in charge. You didn't invite Sandra to the party and she is upset. I had too many beers last night. I had too many beers last night. I had too many beers last night. It was so cold that nobody went out. Your brother is ill. Your brother is ill. I wish I had a bike. If only my manager could come to the meeting. If wish I had no bike. 	
2. Your manager can't come to the meeting and you are in charge. 3. You didn't invite Sandra to the party and she is upset. 4. I had too many beers last night. 5. It was so cold that nobody went out. 6. Your brother is ill. 1. I wish I had a bike. 2. If only my manager could come to the meeting. 3. I wish I had a bike. 3. It wish I had a bike.	
3. You didn't invite Sandra to the party and she is upset. 4. I had too many beers last night. 5. It was so cold that nobody went out. 5. It was so cold that nobody went out. 6. Your brother is ill. 1. I wish I had a bike. 2. If only my manager could come to the meeting. 3. I wish I had no bike. 3. I wish I had n	
3. You didn't invite Sandra to the party and she is upset. 4. I had too many beers last night. 5. It was so cold that nobody went out. 6. Your brother is ill. 1. I wish I had a bike. 2. If only my manager could come to the meeting. 3. I wish I had noted Sandra to the party.	
4. I had too many beers last night. 5. It was so cold that nobody went out. 6. Your brother is ill. 1. I wish I had a bike. 2. If only my manager could come to the meeting. 3. I wish I had in bike. 3. I wish I had in the garty.	
4. I had too many beers last night. 5. It was so cold that nobody went out. 6. Your brother is ill. 1. I wish I had a bike. 2. If only my manager could come to the meeting. 3. I wish I had in bike.	
5. It was so cold that nobody went out. 6. Your brother is ill. 1. I wish I had a bike. 2. If only my manager could come to the meeting. 3. I wish I had invited Sandra to the party.	
5. It was so cold that nobody went out. 6. Your brother is ill. 1. I wish I had a bike. 2. If only my manager could come to the meeting. 3. I wish I had invited Sandra to the party.	
5. It was so cold that nobody went out. 6. Your brother is ill. 1. I wish I had a bike. 2. If only my manager could come to the meeting. 3. I wish I had invited Sandra to the party.	
 I wish I had a bike. If only my manager could come to the meeting. I wish I had invited Sandra to the party. 	
 I wish I had a bike. If only my manager could come to the meeting. I wish I had invited Sandra to the party. 	
 I wish I had a bike. If only my manager could come to the meeting. I wish I had invited Sandra to the party. 	
 I wish I had a bike. If only my manager could come to the meeting. I wish I had invited Sandra to the party. 	
 If only my manager could come to the meeting. I wish I had invited Sandra to the party. 	
3. I wish I had invited Sandra to the party.	
	1
4. I wish I hadn't had so many beers.	
 I wish I hadn't had so many beers. If only it hadn't been so cold. 	

2.4.- Verb and preposition.

Citas Para Pensar

"Don't worry about the world coming to an end today. It's already tomorrow in Australia." Charles M. Schulz.

Verb and preposition.

Which preposition usually goes with the verb "pay"?

And which one goes with the verb "worry"?

Have you noticed that some verbs always take the same preposition?

For example: We pay for the newspaper, pay for a drink, pay for a meal,...

Or: Worry about someone's problems, worry about our exams, ...

We are going to see some common verbs with their prepositions.

Apply for (a post, a job). I have applied for two different jobs this month.

- ✓ Believe in (something). Do you believe in the resurrection?
- ✓ Belong to (someone). That car belongs to my brother.
- ✓ Care about (someone/something). He is very selfish. He just cares about himself.
- ✓ Complain to someone about (someone/something). He complained to me about the noise.
- ✓ Consist of (something). The committee consists of 5 members.
- ✓ Depend on. Will we go camping next week? It will depend on the weather.
- ✓ Dream of/about (someone/something). Last night I dreamed about my cousin.
- ✓ Happen to (someone/something). What happened to you last night?
- ✓ Hear about (something: be told about news). Have you heard about Tom's accident?
- ✓ Hear of (someone/something: Know who or what they are). I have never heard of the Suez Channel.
- ✓ Laugh at (someone/something). All the people laughed at him because he got drunk.
- ✓ Listen to (someone/something: Pay attention). Listen to me.
- Look at (someone/something). Look at that. It is incredible.
- Look for (someone/something: Search). I am looking for Susan.
- ✓ Look after (someone/something). He is looking after our garden in our holidays.
- ✓ Pay for (something). I couldn't pay for the theatre tickets last night.
- ✓ Rely on (someone: Trust). I can rely on my staff.
- ✓ Shout at (someone, if you are angry). Stop shouting at me.
- ✓ Speak to (someone). Can I speak to Miss Sarandon, please?
- ✓ Suffer from (an illness). Lots of people suffer from diabetes these days.
- ✓ Take care of (someone/something: look after). You'll have to take care of your younger brother tonight.
- Think about (someone/something: Consider). I will think about that later.
- ✓ Think of (someone/something: Remember). I will be thinking of you during my absence.
- ✓ Wait for (someone/something). Wait for me at the restaurant, please.
- ✓ Write to (someone). Don't forget to write to me soon.

2.5.- Easily confused words.

Some words are similar in form and/or meaning and they are easily confused. Some of those include: Roll / Role.

1. A roll is:

- A small piece of bread.
 A piece of paper that has been turned into a tube.
- 3. A verb meaning "to turn (paper) into a tube".
- 4. A verb meaning "to turn over and over" (e.g. rolling down a hill).
- 5. A list of people in a group (i'm going to call the roll).
- A role is a part in a play (Lucy Lawless plays the role of Xena) or, more loosely, the function you perform in certain group (I play the role of peacekeeper in my family).

Rob / Steal.

- a. Rob (robbed, robbed). To rob a place or a person (of things).
- b. They have robbed me.
- c. They robbed the bank.
- d. I was robbed of my cheque-book.
- Steal (stole, stolen). To steal objects (from a place or person).
 Someone has stolen my watch.
 They stole plenty of money from us.

Hear / Listen.

- 1. Hear (heard, heard). Hear refers to the action of receiving sounds in our ears unintentionally. 2. I heard a crash when I opened the window.
- Grandpa can't hear very well.
- 1. Listen (listened, listened). Listen refers to the action of paying attention to the sounds in our ears.
- 2. Have you listened to his latest song?
- 3. Listen! Somebody is coming!





- -

4	Autoevaluación
ill in the b	anks using the correct prepositions.
 ✓ We and ✓ I am I ✓ My ne ✓ Peop 	eacher complained the principal the children. t thinking going camping next Easter. cooking a supermarket. Can you help me? sighbour suffers pneumonia. le say you can hardly rely taxi drivers in any city. e writing the sales manager.
Enviar	
-	Autoevaluación
choose the	correct word from the easily confused options.
Choose the	correct word from the easily confused options.
Choose the	correct word from the easily confused options.
	r is calling the
he teache	
he teache role.	
he teache	
he teache orole. oroll.	r is calling the
he teache role.	r is calling the
he teache role. roll. Are you s	r is calling the ure?
The teache orole. oroll.	r is calling the ure?
The teache role. roll.	r is calling the ure?
The teache role. roll.	r is calling the ure?
The teache role. roll.	r is calling the
he teache role. roll. Are you s Excellent	r is calling the
he teache role. roll. Are you s Excellent Soluci	r is calling the ure? Ón
he teache role. roll. Are you s Excellent Soluci 1. Inc	r is calling the
he teache role. roll. Are you s Excellent Soluci 1. Inc	r is calling the ure? Ón orrecto (Retroalimentación)
he teache role. roll. Are you s Excellent Soluci 1. Inc	r is calling the ure? Ón orrecto (Retroalimentación)
he teache role. roll. Are you s Excellent Soluci 1. Inc 2. Op	r is calling the ure? Ón orrecto (Retroalimentación) ción correcta (Retroalimentación)
he teache role. roll. Are you s Excellent Soluci 1. Inc 2. Op	r is calling the ure? Ón orrecto (Retroalimentación) ción correcta (Retroalimentación) the bank yesterday.
he teache role. roll. Are you s Excellent Soluci 1. Inc 2. Op	r is calling the ure? Ón orrecto (Retroalimentación) ción correcta (Retroalimentación) the bank yesterday.
he teache role. roll. Are you s Excellent Soluci 1. Inc 2. Op	r is calling the ure? Ón orrecto (Retroalimentación) ción correcta (Retroalimentación) the bank yesterday.
The teache role. roll. Are you s Excellent 1. Inc 2. Op They robbe	r is calling the ure? Ón orrecto (Retroalimentación) ción correcta (Retroalimentación) the bank yesterday.

Solución Incorrecto (Retroalimentación) Opción correcta (Retroalimentación) I'm not too hungry. I'll just have a _____. role. O roll. Not exactly. Brilliant! Solución

1. Incorrecto (Retroalimentación) 2. Opción correcta (Retroalimentación)

Solución

1. Opción correcta (Retroalimentación) 2. Incorrecto (Retroalimentación)

Since the accident I can't _____ very well!

¢	listen
C	P hear
	Not exactly.
ſ	You are incredible!

L.....

3.- Words you need. Safety at work.



Some words you may need in case an emergency takes place are...

English words related to safety and their Spanish meaning

English words related to safety	Spanish meaning
Hazard.	Peligro, riesgo.
First-aid box.	Botiquín.
Fire alarm.	Alarma de incendios.
Ambulance.	Ambulancia.
Plaster.	Escayola.
Sprinkler system.	Sistema de rociado antiincendios
Smoke detector.	Detector de humo.
Fire hydrant.	Boca de incendios.
Fire extinguisher.	Extintor.
Warning sign.	Señal de advertencia.
Bandage.	Venda.
Cotton wool.	Algodón.
Earthquake.	Terremoto.
Flood.	Inundación.
Mask.	Mascarilla.


A step ahead

To learn some more words and expressions related to safety in your workplace, have a look at this webpage.

Safety vocabulary.

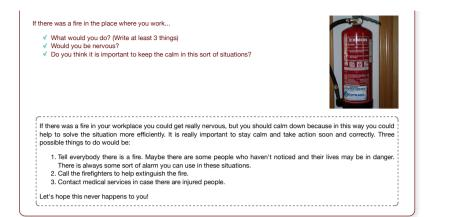
3.1.- Now you put it into practice (VII).

	Autoevaluación
Cor	nplete the sentences with one of the words given:
	$Plaster \to Fire \ extinguisher \to Ambulance \to Fire \ alarm \to First-aid \ box \to Earthquake.$
	1. In case of fire, it is important to have a close.
	2. I keep some bandages in the .
	3. In case of an, the earth will move. It's better to take the guests to a safe place then.
	4. There were 3 people injured; they all went to the hospital in an .
	5. When I broke my leg I had to wear a during 3 months.
	6. The started making a really loud sound when the smoke was entering in the room.
En	viar
\mathcal{C}	
į.	1. In case of fire, it is important to have a fire extinguisher close.
1	2. I keep some bandages in the first-aid box.
1	 In case of an earthquake, the earth will move. It's better to take the quests to a safe place then.
1	4. There were 3 people injured; they all went to the hospital in an ambulance.
1	5. When I broke my leg I had to wear a plaster during 3 months.
1.	6. The fire alarm started making a really loud sound when the smoke was entering in the room.



Think about it

http://127.0.0.1:51235/temp_print_dirs/eXeTempPrintDir_afwbl...



3.2.- Word formation: adjectives.





Using word formation it is an easy way to increase your vocabulary in English.

Some suffixes to change nouns or verbs into adjectives are:

Suffixes	to make adjectives from
	nouns or verbs

Suffix	Noun or verb	Adjective
-ous	Danger. Fame.	Dangerous. Famous.
-al	Music. Politics.	Musical. Political.
-у	Sun. Dirt.	Sunny. Dirty.
-ive	Attract. Create.	Attractive. Creative.
-able/-ible	Enjoy. Comfort.	Enjoyable. Comfortable.

Sometimes there is a spelling change.

double the consonant: sunny.

leave out the final "e": famous
 leave out the final "s" before "al": political.

✓ leave out the linal 's before al . point ✓ change "y" to "i" before "al": industrial.

Autoevaluación Make adjectives from the following nouns of personal qualities. Gap-filling exercise

dup ming excitate		
Question	Intonation	
Punctuality.		
Self-discipline.	· · · · · · · · · · · · · · · · · · ·	
Loyalty.		
Confidence.	· · · ·	
Intelligence.		

31 de 34

Question	Intonation	
Spontaneity.		
Patience.		
(Common) Sen	e	
Imagination.		
Strength.	· · ·	
Toughness.	<u> </u>	
Enviar		
Did you notice some of them are do not follow the	ıles?	

Appendix.- Licenses of Resources.

Licenses of Resources used in session 2. "I've got the right location".

Resource (1)	Resource information (1)	Resource (2)	Resource information (2)
	By: Stockbyte. License: Uso educativo no comercial para plataformas públicas de Formación Profesional a distancia. From: CD-DVD Num. CD233.		By: Stockbyte. License: Uso educativo no comercial para plataformas públicas de Formación Profesional a distancia. From: CD-DVD Num. CD233.
	By: Stockbyte. License: Uso educativo no comercial para plataformas públicas de Formación Profesional a distancia. From: CD-DVD Num. CD233.		By: Stockbyte. License: Uso educativo no comercial para plataformas públicas de Formación Profesional a distancia. From: CD-DVD Num. CD109.
	By: Stockbyte. License: Uso educativo no comercial para plataformas públicas de Formación Profesional a distancia. From: CD-DVD Num. CD073.	Steel	By: Stockbyte. License: Uso educativo no comercial para plataformas públicas de Formación Profesional a distancia. From: CD-DVD Num. CD109.
	By: Stockbyte. License: Uso educativo no comercial para plataformas públicas de Formación Profesional a distancia. From: CD-DVD Num. CD109.		By: masochismtango. License: <u>CC by-nc</u> . From: http://www.flickr.com/photos /masochismtango/3342052427/
	By: Emilio Labrador. License: CC by. From: http://www.flickr.com/photos /3059349393/3408075836/	-	By: Stocklib. License: Uso educativo no comercial para plataformas públicas de Formación Profesional a distancia. From: CD-DVD Num. ECD001.
Ø	By: Stocklib. License: Uso educativo no comercial para plataformas públicas de Formación Profesional a distancia. From: CD-DVD Num. ECD001.		By: Stockbyte. License: Uso educativo no comercial para plataformas públicas de Formación Profesional a distancia. From: CD-DVD Num. 109.
	By: Stocklib. License: CC by. From: CD-DVD Num. ECD001.		By: hesselink. License: CC by-nc- <u>şa</u> . From: http://www.flickr.com/photos /hesselink/23330867/
	By: dpstyles™. License: CC by-nc. From: http://www.flickr.com/photos /dpstyles/3785102868/		By: zizzybaloobah. License: CC by-nc. From: http://www.flickr.com/photos/zizzy /3880064258/
	By: Stockbyte. License: Uso educativo no comercial para plataformas públicas de Formación Profesional a distancia. From: CD-DVD Num. EV43.	ADJECTIVE	By: procsilas. License: CC by. From: http://www.flickr.com/photos /procsilas/65525813/